WESTERGARD ELEMENTARY SCHOOL

2023-2024 SCHOOL PERFORMANCE PLAN



Student Success Goal

Using the 2022/2023 Smarter Balanced (SBAC) data as a baseline. Current 5th grade students (2021/22 3rd grade, 2022/2023 4th graders cohort) will grow by 10% in Mathematics over the next year as measured by the cohort's 5th grade SBAC overall Math scores.

To support students to achieve this goal, we will:

- 1. Create time for grade levels to meet vertically to discuss and develop a common Math vocabulary and instructional strategies.
- 2. Provide teachers with training around PLC structures.
- 3. Create time for quarterly MTSS Meetings.
- 4. Continuous Feedback.
- 5. Meet with Families with students with attendance concerns.
- 6. Aligning grade level PLCs vertically to address Math instructional strategies and vocabulary for students.
- 7. Identify students that need to move in or out of Tier 1 Instruction through the MTSS Process, quarterly.

Student, Staff, and Family Partnerships Goal

Over the 2023/2024 school year 20% of Westergard students will increase in the areas of self-management of emotions and social awareness as measured by the student climate survey given to Westergard students grades 2-5 twice during the school year.

To support students and families to achieve this goal, we will:

- 1. Staff training on Samford Harmony curriculum starting 10/2023.
- 2. Follow up coaching with school counselor and administrator around curriculum 2/2023, 3/2023, 4/2023.

Resources for Parents and Families

Quick Tips for Parents and Families

Get involved! Contact Melisa Chavez for information about volunteering with our school.

Stay connected! Let the front office know if your phone number, email, or home address has changed.

Know your child's teachers! We are here to support your child's learning journey.

Resource Links

Infinite Campus Parent Portal

See your child's grades, assignments, attendance information and important updates.

www.washoeschools.net/ICparent

Family Resource Centers

Basic needs assistance, resource referrals, and help with accessing services like SNAP.

www.washoeschools.net/FRC

Care Solace

Free and confidential help to access mental health care providers in your community.

www.washoeschools.net/Care

Westergard Elementary





OUR WCSD PROMISE

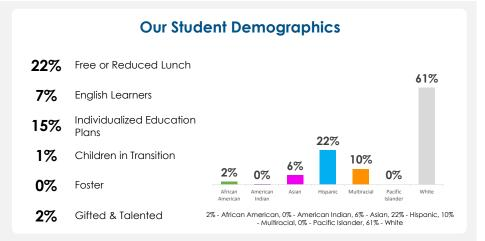
We will know every student by NAME, STRENGTH AND NEED so they graduate prepared for the future they choose and we will deliver on this promise in partnership with our

 $\label{eq:families} \textbf{FAMILIES} \ \textbf{and} \ \textbf{COMMUNITY}.$



Total Enrollment

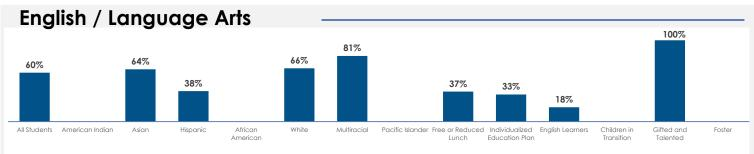
481



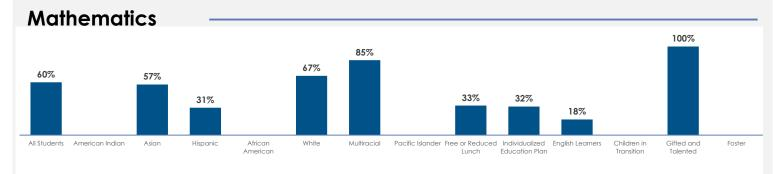


Smarter Balanced Assessment Percent Achieving 'At or Above' Standard





English / Language Arts: Percentage achieving "At or Above" standard (2022-2023): 60% - All Students, * - American Indian, 64% - Asian, 38% - Hispanic, * - African American, 66% - White, 81% - Multiracial, * - Pacific Islander, 37% - Free or Reduced Lunch, 33% - Individualized Education Plan, 18% - English Learners, * - Children in Transition, 100% - Giffed and Talented, * - Foster



Mathematics: Percentage achieving "At or Above" standard (2022-2023): 60% - All Students, * - American Indian, 57% - Asian, 31% - Hispanic, * - African American, 67% - White, 85% - Multiracial, * - Pacific Islander, 33% - Free or Reduced Lunch, 32% - Individualized Education Plan, 18% - English Learners, * - Children in Transition, 100% - Gifted and Talented, * - Foster



24%

Percentage of students achieving 'At or Above' Standard



20%

Percentage of students missing 10% or more of school days

Scan to see more data!



^{*} Data are intentionally left blank when the student population that makes up the data point are less than 10 (N < 10).